ED 6900 Current Topics in Education 1 semester hour

Section Number(s): 60 – for Formal School and Community Partners (See list below)

61 – for All Others

Instructor: Amy Elston **Office:** 363 Allyn Hall **Phone:** 775-4473

Email: amy.elston@wright.edu

Course Description: The focus of this course centers on current effective instructional practices in education. Participants will attend an education conference, research conference related topics, implement their new knowledge in a school setting, reflect on their implementation, and share their experiences with other participants.

Student Learning Outcomes:

Aligned with the Ohio Standards for the Teaching Profession (OSTP, 2009), Ohio Standards for Professional Development (2015), The Association for Teacher Educator Standards (ATE, 2007):

Upon completion of this course, students will have the ability to:

Knowledge:

- 1. describe current topics or trends in education
- 2. explain the various instructional approaches related to the current topics or trends in education
- 3. cite benefits of the current topics or trend in education
- 4. understand the importance of meeting the diverse needs of P-12 students
- 5. define the role of the teacher and the students while using the research-supported practice(s)

Skills:

- 1. examine the effectiveness of the current educational topics or trends.
- 2. overcome varying obstacles that may arise while using the current educational topics or trends
- 3. prepare and teach lesson plans that utilize the current topics or trends and include the following components
 - a. instructional goals
 - b. instructional objectives
 - c. materials and resources required
 - d. procedures
 - e. assessment
- 4. connect content to relevant life experiences and career opportunities (OSTP Standard 2, ATE Standard 4)
- 5. integrate the current topic or trend to promote a positive environment for student learning (OSTP Standard 6)

^{*}Any part of this document is subject to revision at any time

Dispositions:

- 1. exhibit practices that enhance both an understanding of diversity and instruction that meets the needs of society. (ATE Standard 2)
- 2. reflect on own practice and learning. (ATE Standard 4)
- 3. engage in purposeful professional development focused on professional learning goals (ATE Standard 4)
- 4. demonstrate a positive disposition towards understanding and valuing instructional classroom practices and student learning. (ATE Standard 1)
- 5. connect professional learning with building, local and statewide initiatives (Ohio Standards for Professional Development 7.3.1)
- 6. take responsibility for engaging in continuous, purposeful professional development (OSTP Standard 7)

Course Assignments:

<u>Attendance/Participation</u>: This course involves attendance during all sessions offered at the WSUNER Conference on March 7, 2020, in Dayton, Ohio. There will be 3 total sessions during the conference. You must attend every session and keep a log. The log should include times, titles, and a brief 1-2 sentence takeaway of sessions attended. Due March 23, 2020. Please submit to Pilot dropbox.

<u>Reflection 1</u>: You will submit a 1-2 page reflection highlighting the topics you learned about during the conference. The reflection should reference how these topics may or may not be effective instructional practices for their content area and grade level. Due March 23, 2020. Please submit to Pilot dropbox.

<u>Research</u>: Select one topic that relates to at least one of the sessions at the WSUNER Learn Local Conference you found particularly interesting and investigate the topic further. Read articles, attend professional development, and/or read a text to find further information on the topic.

<u>Lesson Plan:</u> After learning more about your area of interest, you will create a plan to implement the topic/strategy/method you learned at the conference and researched further on your own. You will submit an outline of the steps needed to implement the chosen topic/strategy/method, resources needed, anticipate possible obstacles and ways to overcome these, and a way to evaluate the plan after it has been implemented. I will be available for consultation about your projects by appointment on weekdays between March 9, 2020 and April 3, 2020. Due April 10, 2020. Please submit to Pilot dropbox.

^{*}Any part of this document is subject to revision at any time

<u>Online Discussion and Presentation</u>: At the completion of researching the topic, you will be asked to share your experience and knowledge in small groups on Blackboard Collaborate Ultra during an online evening session on April 13th or April 14th, 2020 using the following link - https://us.bbcollab.com/guest/58db05def8c74744b84d3806d1da9500

More specific details will be emailed to you. You will be asked to share responses to the following questions.

- What is the topic? Why was this topic interesting to you or why were you interested in learning more about the topic?
- How did you learn more about the topic and what else did you learn that was helpful in your career that may benefit others as well?
- How did you implement what you learned?
- After implementing your plan, what did you learn?
- What are your major takeaways after your experiences and added knowledge on this topic?

<u>Reflection 2</u>: You will submit a document including responses to the questions above. Additionally, you will include two takeaways from your small group online discussion from online discussion and presentations. Due April 29, 2020. Please submit to Pilot dropbox.

- What helpful information did you hear in the presentations while in your small group? Provide at least two examples.
- How might this information be useful in your career?

Course Evaluation:

This course is a pass/fail course. To pass you must: attend all required WSUNER conference sessions as listed above for the duration of the conference and submit all listed course assignments with attention to directions and quality. **If you have any questions, contact Amy Elston at amy.elston@wright.edu**

Wright State University School Partners

- Bellbrook Sugarcreek City Schools
- Dayton City Schools
- Dayton Regional STEM School
- Fairborn City Schools
- Huber Heights City Schools
- Milton Union Exempted Village Schools
- Trotwood Madison City Schools
- Troy City Schools
- West Carrollton City Schools

^{*}Any part of this document is subject to revision at any time

Logging on to Pilot for the first time

To self-register, you will go to the main Pilot login screen (pilot.wright.edu) and click on the External Registration link under the password box. If you have a WSU campus account, you can enter it; if not, you will be prompted to create an account. Specific directions are provided at the bottom of this document in the section titled *Pilot Registration Directions*.

Running Blackboard Collaborate Ultra for synchronous meeting

Any email link will be sent out to all participants prior to the first session which will provide you access to Blackboard Collaborate Ultra, or you may access it from Pilot through the Content page The site will ask for your name. This will be how you will be identified during the online session. Logging on is pretty simple; however, if you have any questions or concerns, please feel free to email Amy Elston at amy.elston@wright.edu or call CaTS at (937)775-4827.

Accessing Pilot for Dropboxes

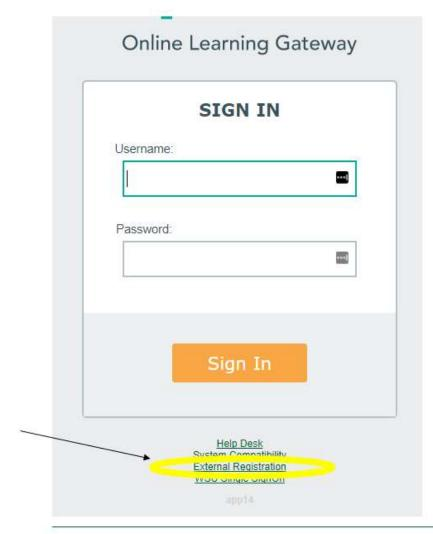
Log on to Pilot. You will see the option to "Select a course" at the top of the page. Click on that and choose *Current Trends in Education*. From there, you will choose *Assessment*, then *Dropbox*. You will then see a list of assignment titles aligning to those you must submit for course credit. Choose the appropriate dropbox and using the prompts, submit your assignment.

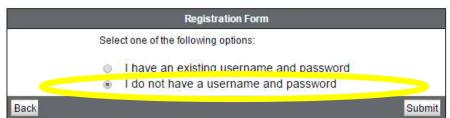
^{*}Any part of this document is subject to revision at any time

Pilot Registration Directions

Step 1 and 2

Pilot Registration Directions



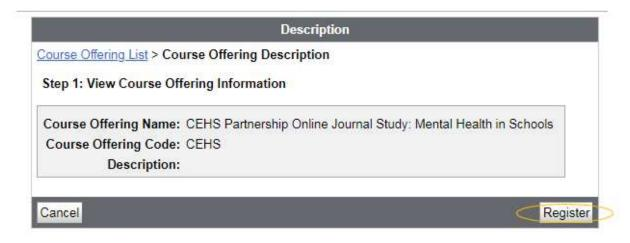


^{*}Any part of this document is subject to revision at any time

Step 3

Self Registering Course Offerings		
Course Offering Code ▲	Course Offering Name	Course Offering Cost
	Medical Documentation and Scribing	
-	MCAT Prep Course	
-	U of Babylon ELC Training Course	
40504 004 400	Partnership Online Book Study: Making Differentiation a Habit	
19534.201430 201880 EGR-1010-H01	EDT-6700-71 - Edu Assessment Accountability	
	Fall 2018 - Intro Math for Egr Appl (EGR-1010-H01)	
201980 AES-1210-01 201980 AES-2210-01	Fall 2019 - Foundations of USAF I (AES-1210-01/02) Fall 2019 - Evolution of USAF I (AES-2210-01)	
201980 AES-2210-01 202030 AES-1230-01	Spring 2020 - Foundations of USAF I (AES-2210-01)	
45032.201540		
46200.201540	EGR-1010-C01 - Intro Math for Egr Appl SW-7230-B01 - Ad Gen Practice in SW I	
74472.201480	SW-4900-01 - Social Work Research	
77367.201480	EGR-1010-H01 - Intro Math for Egr Appl	
80806,201480	SW-7230-01 - Ad Gen Practice in SW I	
83081.201580	EGR-1010-H03 - Intro Math for Egr Appl	
AC201880	Fall 2018 - IMT Leadership Lab (AES-1220-01)	
BSOM	Diabetes Prevention Program CME	
CEFPI	NUR-782 - Clinical Evaluation Forms and Preceptor Information -	
CEHS	Partnership Network Book Study - When Gifted Kids Don't Have All the Answers	
CEHS	CEHS Partnership Online Journal Study: Mental Health in Schools	50
CEHS	CEHS Partnership Online Book Study: Relationship, Responsibility, and Regulation	1
CEHS	CEHS Partnership Online Book Study: Onward	÷
CEHS	Partnership Online Book Study: Dare to Lead	
Clinic101	Clinic101	
CONH	Advanced Pharm for Ohio APRNs	
CONH	Advanced Pharm Law for Ohio APRNs	
CONH	Schedule II and Law for Prescriptive Authority - Ohio APRNs	
CONH	Schedule II Prescriptive Authority for Ohio Advanced Practice Nurses	
CR201980	Fall 2019 - Physical Chemistry I (CHM-3510-01)	
CUI-Training	CUI (Controlled Unclassified Information) Training	
D2L	TestCourse	
Dev_Baudendistel	EGR 1010-DPS	
DIST Oral English	PLANE A PROPERTY.	
ED	Current Trends in Education	
EGR 1010 Fairfield Fa17	LONG TO THE AR	
EGR-1010-New Albany-Fa17	EGR-1010-New Albany-Fa17	
EGR-1010-New-Albany	EGR-1010-New Albany-Fa18	
EGR-1010-New-Albany-FallSpring-2019-2020	EGR 1010 New Albany Fall/Spring 2019-2020	
Environmental Health and Safety Training	Environmental Health and Safety Training	

Pilot Registration Directions



Registration Form	
Course Offering List > Course Offering Description > Registration	n Form
Step 2: Enter Registration Information	
Required fields are marked with a *	
* First Name:	-11
* Last Name:	
* Email:	
Org Defined ID:	
Back	Submit

^{*}Any part of this document is subject to revision at any time

Step 6

You will receive an email like the following:

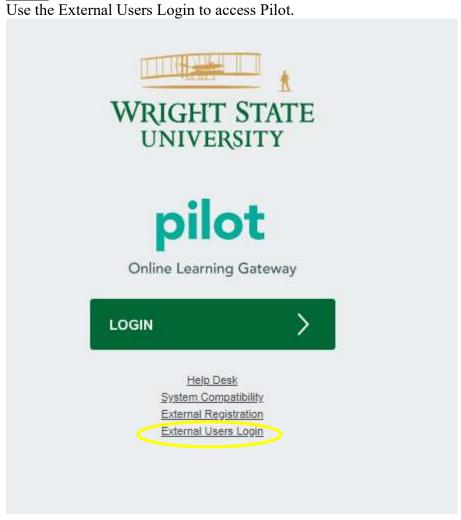
Hi ,

You have been enrolled in Pilot - Wright State's Learning Management System with the following username: Candy.Cane.

To begin using the site:

- 1. Set up a password
- 2. Log into Pilot Wright State's Learning Management System using your username Candy.Cane and password

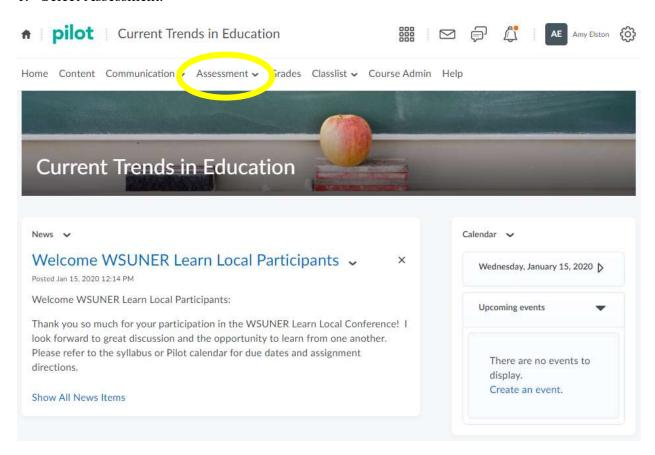
Step 7



^{*}Any part of this document is subject to revision at any time

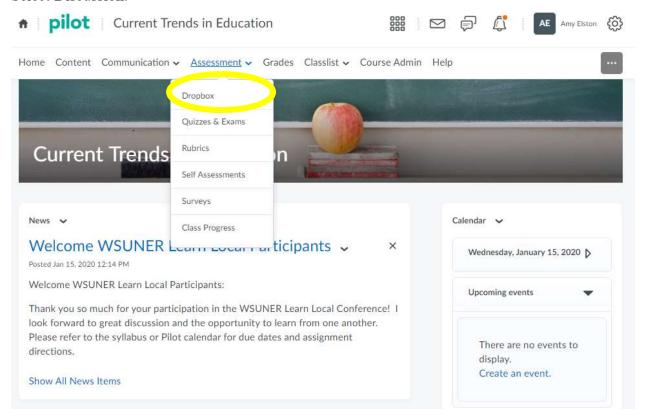
Directions once you log on to Pilot

1. Select Assessment.



^{*}Any part of this document is subject to revision at any time

2. Select Discussion.



3. Scroll down until you see the title of the assignment you are trying to submit. Choose the appropriate dropbox and using the prompts, submit your assignment.